BATTERY DATA SHEET








DRY | CONVENTIONAL





91±2mm

83±2mm

TECHNOLOGY

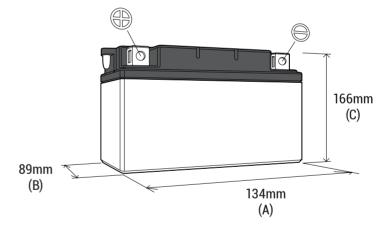
- · Lead acid dry charged construction (absorbed acid)
- No acid in cells, must be filled with acid before use
- · 6 & 12V batteries

FEATURES

- · Upright installation only
- · Has to be checked periodically and refilled with water if necessary
- · Internal gas emission through venting hole
- · Handle with care to prevent acid spillage
- Regular life duration
- · Does not need to be recharged while stocked

DIMENSIONS

Length (A): Width (B): Container height: 160±2mm Total height (C): 160±2mm

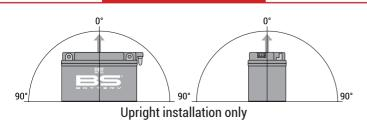


UPGRADE FOR

WEIGHT

Battery (with acid): Approx 2.17kg

MOUNTING ANGLE



TERMINALS

