BATTERY DATA SHEET






DRYBATTERY

DRY | CONVENTIONAL

REF BB9L-A2





TECHNOLOGY

- Lead acid dry charged construction (absorbed acid)
- · No acid in cells, must be filled with acid before use
- 6 & 12V batteries

FEATURES

- Upright installation only
- · Has to be checked periodically and refilled with water if necessary
- · Internal gas emission through venting hole
- Handle with care to prevent acid spillage
- Regular life duration
- · Does not need to be recharged while stocked

DIMENSIONS

Length (A) : Width (B) : Container height : Total height (C) :

 $\mathbb{I}^{|\mathcal{Q}|}$

139mm (C)

135±2mm

75±2mm

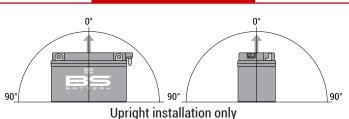
139±2mm

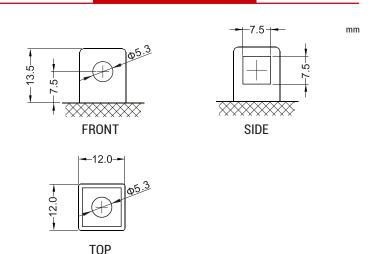
139±2mm

TERMINALS

UPGRADE FOR WEIGHT Approx 2.99kg

MOUNTING ANGLE





Battery (with acid):

75mm (B)